# 上下水道ご利用の手引き

Registration for Use of City Waterworks and Sewerage

In case of moving-in & out, registration of use of waterworks is necessary.

引越れんらく帳 Change of address notification



 Registration for water supply of starting or stopping due to a change of address can be done online.

Web 口座振替 Web application service for payment by bank transfer 受付サービス



 Please use this service after registration for usage of water supply and sewage. Only available for some financial institutions

% When you cannot scan the QR code, please visit the homepage of Kashiwa city. Some application may show PR and advertisement.

To make an application by phone, please contact the Kashiwa City Waterworks and Sewerage Bureau Billing Center

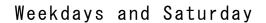
Waterworks and Sewerage Bureau Billing center,

Kashiwa city

**2**0 4 - 7 1 6 6 - 2 1 9 1

Well and Private water supply Number

**5**0 4 - 7 1 6 8 - 1 8 2 0



(Not on Sundays, national holidays, and Year-end and New year period)

Waterworks and Sewerage Bureau, Kashiwa city Issued in April 2023

## < Contents>

1	Water supply device 1
2	Starting and stopping of water supply
	(1) Starting to use water supply system(opening)
	(2) Stopping to use water supply system(closing)
	(3) When user is changed (change of username)
	(4) When using other than the city water supply system
	(Well water) 3
	(5) How to open the water valve by yourself $\cdots \cdots \cdots$
3	Charges for Water supply and sewerage system
	(1) Reading of the water meter $\cdots\cdots\cdots\cdots\cdots$ 8
	(2) Using other than the city water supply (Well water) $\cdots$ 1 1
	(3) Water charges
	(4) Charge for sewerage system usage
	(5) Quick reference chart of water and sewerage charges
	(for 2 months)
	(6) How to pay the water charges
	(7) Issuance of Certificate for the payment of water and
	sewerage system charges 2 0
	(8) How to receive the refund $\cdots \cdots \cdots$
4	Others
	(1) Quick check of the leakage
	(2) Reduction of the water supply charges due to the leakage
	(3) How to protect the water supply pipe from freezing
	(4) Consultation on waterworks and repair
5	Map to the waterworks and sewerage bureau

### 1 Water supply device

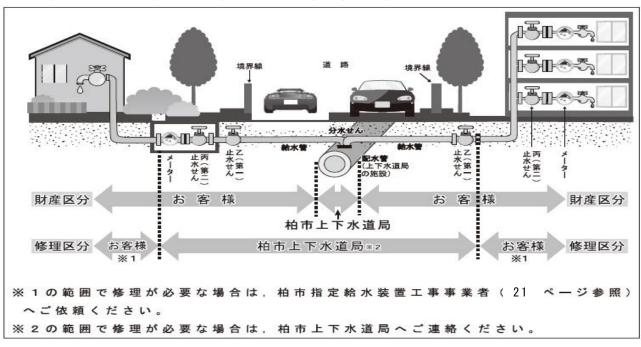
Tap water is delivered to you through the drainpipe under the ground and water supply device. The water supply device is consisted of the water supply pipe from the drainpipe, water stopcock, water meter and faucet.

Water meter is the rental device from the Waterworks and Sewerage Bureau. Once it is lost or broken, you will be asked to compensate the device, so that please take care of the device with caution.

Also, effectiveness of the water meter is defined as 8 years, so that the device is changed by the contractor consigned by the Waterworks and Sewerage bureau at regular basis with no charge. A postcard will be sent out to notify when the water meter device is due to be changed, we appreciate your understanding.

On the other hand, other water supply device other than the water meter are on the user's responsibility. At the same time, those devices are the property of the owners of building. The cost of the repair is on the owner's responsibility.

How the water supply device divided in the points of responsibility of repair and property is as follows.



- When the water meter is located farther than 2 meters away from the street and borderline of residential lands, and in the case of water supply device for common use(one water supply pipe is used by the multiple users), up to the first water stopcock (乙止水栓) is governed by the Waterworks and Sewerage Bureau, Kashiwa city.
- The repairs which Waterworks and sewerage bureau, Kashiwa city is responsible for do not include "water meter box" and "water stopcock box".

## 2 Starting and stopping of water supply



Your City Water User Registration Number (as shown in the picture on the left) is displayed at the front door of your residence. The 6-digits-number in the center is your City Water User Registration

When you move in Japan, you can register your starting and stopping of the water supply online. Please scan the code of "change of address notification" on the front page of this leaflet.

## (1) Starting to use water supply system(opening)

By contacting waterworks and sewerage bureau, Kashiwa city on the phone or coming to the service desk registering the following points by 3 days (excluding Sunday, national holidays, and Year-end and New year period) before the planned starting day, you can register to start to use the water supply.

① water supply number ② Starting date ③ where to use tap water ④ username ⑤ number of users ⑥ water bill billing address ⑦ telephone number of user ⑧ name and contact number of the person requesting the registration.

You can register by using "the request form for water supply (postcard)" which you will find in the entrance area or in the mailbox.

#### <Note >

If you have not registered, the starting date of usage and your name cannot be confirmed. It will lead to billing problems later.

## (2) Stopping to use water supply system(closing)

By contacting Waterworks and Sewerage Bureau, Kashiwa city on the phone or coming to the service desk by 3 business days (excluding Sunday, national holidays, and Year-end and New year period) before the planned starting day, you can register to start to use the water supply registering the following points.

① water supply number ② Stopping date ③ where to use tap

water ④ username ⑤ payment method ⑥ address and contact number you are moving to ⑦ name and contact number of the person requesting the registration.

#### < Notice>

If you do not contact the Water Billing Center to stop the use of city water, you are required to pay the basic charge, even if you have not used the water.

## (3) When user is changed (Change of Username)

By contacting waterworks and sewerage bureau, Kashiwa city on the phone or coming to the service desk registering the following points, you can register the change of the username.

① water supply number ② date of changing the user name ③ where to use tap water ④ user's telephone number of before and after ⑤ name and contact number of the person requesting the registration.

## (4) When using other than the city water supply system (Well

## water)

When using water supply other than the Kashiwa city water supply such as well water or private water supply (private water supply for private use) and using public sewerage system to drain, you will not be charged for the water supply but you will be charged for the use of the sewerage.

- A. Please contact Waterworks and Sewerage Bureau (Well and Private water supply number) in the following cases. You are required to register in accordance with the cases.
  - (A) Starting to use the public sewerage.
    - "Registration for starting and re-starting the use of public sewerage"
  - (B) Stopping the use of the public sewerage.
    - "Registration for stopping and terminating the use of public sewerage"

(C) Change of numbers of people using the sewerage, or change of the user (change of the username)

"Registration for change of numbers users and username"

Regarding the format of the registration, please visit the homepage of Kashiwa city,

https://www.city.kashiwa.lg.jp/ryokin/living\_environment/ gesui/shiyoryo.html


B. When switching from the well water to the tap water, or from the tap water to the well water, please contact Waterworks and sewerage Bureau (Well and Private water supply Dial)

In case of switching the well water to the tap water, registration and application of water supply device is required. Please contact Waterworks and Sewerage Bureau Billing center, Kashiwa city (Water supply device installation team, 04-7166-2196)

Waterworks and Sewerage Bureau Billing center, Kashiwa city

25 0 4 - 7 1 6 6 - 2 1 9 1 Well and Private water supply Number 25 0 4 - 7 1 6 8 - 1 8 2 0





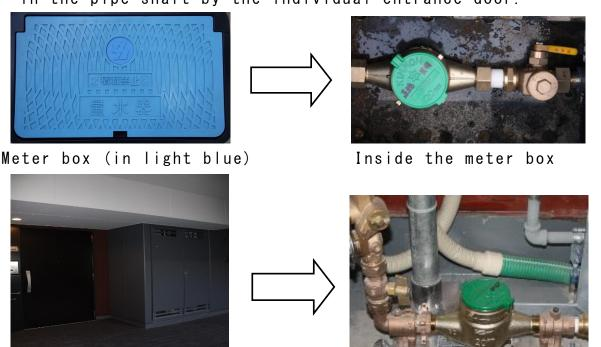
(5) How to open the water valve by yourself

After the registration for starting to use of city water with Waterworks and Sewerage Bureau Billing center, Kashiwa city (04-7166-2191), you are guided to turn the valve to start the use (to turn the water stopcock valve by the water meter)

A. Where to find the water meter.

The water meter for individual housing is located inside the meter box which is usually 2 meters away from the borderline of residential land and the street.

For the housing complex, you will find the water meter in the pipe shaft by the individual entrance door.



B. How to turn on and off the water stopcock valve.

Pipe shaft


Usually, water stopcock valve is in the meter box or in the pipe shaft, and there are 3 types of valves: ①Lever type, ②butterfly screw type, and ③sluice valve type.

Inside the pipe shaft

How to turn the valve is shown in the pictures in next page. When you are not sure of the location of the water stopcock and when you find it difficult to turn the valve, please contact Waterworks and Sewerage Bureau Billing center, Kashiwa city.

## ① Lever type





『閉栓中』(closed) is shown on the lever.

Turn the lever in to the direction of the arrow to open.

[open ]



『通水中』(flowing) is shown on the lever.

## ② Butterfly screw type

[Closed]






## [Open ]



Turn the lever for 90 degrees in the direction of the arrow

## 3 Sluice valve type





To close, turn the valve in this direction.



To open, turn the valve in this direction.

## 3 Charges for Water supply and sewerage system

(1) Reading of the water meter

Every 2 months, contractor by the Kashiwa city reads the water meter. After reading the water meter, "Report of reading of water meter" is posted into your mailbox.

Main content of the report of reading water meter is as follows:



- ① City water user registration number: when you contact, please refer to this number
- ② Amount of water used: Amount of water used for 2 months in this reading of the water meter.
- ③ Total Charge: Total of charges (Tax inclusive) for Water usage based on the amount of water used and charges for usage of sewerage system.
- 4 Bank account transfer payment notice : date and amount to be transferred to be noticed for the users of the bank account transfer payment

#### < Notice>

Report of reading water meter is not an invoice. You cannot use this report as a payment slip. And we NEVER visit you in person to request you to pay the bill based on this report. Whenever you find anything suspicious, please contact Waterworks and Sewerage Bureau Billing center, Kashiwa city.

## <Reminder : in reading water meter >

- Please do not leave anything on the meter box
- Please keep the dog away from the gate an d meter box.

## < Standard amount of water used at general household>

Standard amount of water used by general household for 2 months is as follows. Numbers of people in the household makes the difference. When you notice extraordinal increase of water usage, please check any changes of number of people in the household or of the ways of water usage.

Number of	Amount of water	Number of	Amount of water
people in	used	people in	used
the	$(2 \text{ months/m}^3)$	the	(2 months/m <sup>3</sup> )
household		household	
1 person	16.2	4 person	46.2
2 person	29.8	5 person	55.6
3 person	3 9 . 8	6 person	68.2
		and more	

Modified by Waterworks and Sewerage Bureau, Kashiwa city/ Data from homepage of Bureau of waterworks, Tokyo Metropolitan Government

Purpose	Water used in	Amount of	Purpose	Water used	Amount of
	what way	water used		in what way	water used
Bathing Bathtub				Front loader	
		180 liters	Washing	washing	90 liters
				machine	
Shower	Left out for	20 1:+	Washing	Left out for	CO 1:+
	5 minutes	36 liters	dishes	5 minutes	60 liters

Washing face •	Let out for 1	12 liters		Left out for 20 minutes	240 liters
hands	III T TT U C O		" u o ii i ii g	20 111111111111111111111111111111111111	

Amount of water used is roughly estimated.

Modified by Waterworks and Sewerage Bureau, Kashiwa city/ Data from homepage of Bureau of waterworks, Tokyo Metropolitan Government (2) Using other than the city water supply (Well water)

When using other than the Kashiwa city water supply (well water), notification system of sewerage system usage charge differs, depending on the availability of reading of meter of the volume of disposed water into sewerage.

A. Reading of meter is available.

Reading of the meter takes place every 2 months in the same way as the water and sewerage system.

After the reading of the meter, "Report of reading of the meter" will be posted in the mailbox.

And notification of payment or postcard for bank account transfer will be sent out later.

B. No meter is available.

Depending on the numbers of people to use the sewerage system, volume of disposal of into the sewerage is determined. And notification of payment or postcard for bank account transfer will be sent out later.



#### (3) Water charges

Water charges in Kashiwa city is the total of the basic charge determined by the diameter of the water supply pipe (see note below), the usage charge determined by the amount of water used for two months in the reading of water meter, and he consumption tax (fraction of one yen are rounded down).

(note) diameter of water supply pipe of water meter

Basic and Usage charges for 2months (before taxed)

Basic charg	ge	Usage charge		
Diameter of water supply pipe (Note)	Charge	Amount of water used	Charge (Per 1 cubic meter )	
13 millimeters	920 yen	1 cubic meter to 20 cubic meters	60 yen	
20 millimeters	2,480 yen	21 cubic meters to		
25 millimeters	4,060 yen	40 cubic meters	100 yen	
40 millimeters	12, 480 yen	41 cubic meters to 60 cubic meters	155 yen	
50 millimeters	18, 400 yen	61 cubic meters to		
75 millimeters	46, 200 yen	80 cubic meters	210 yen	
100 millimeters	98, 800 yen	101 cubic meters to 200 cubic meters or	000	
150 millimeters	226, 000 yen	more	280 yen	
200 millimeters	420, 000 yen	201 cubic meters or more	370 yen	

When you use the sewerage system, you will be charged for the sewerage system in addition to tap water usage charge.

## (4) Charge for sewerage system usage

## A. When using tap water system of Kashiwa city

Charge for sewerage system usage is calculated based on the amount of tap water used which is granted as the equivalent amount of sewerage disposal volume.

Sewerage disposal volume is regarded as the same amount as the total amount of tap water used in reading of the water meter (3) which is the basis of the calculation every month. Basic and usage charge is calculated accordingly.

Basic and usage charge, and consumption tax added on the total amount (fraction of one yen are rounded down.) is the sewerage system usage charge.

Basic and usage charge for 2months (before taxed)

Basic charge	Usage charge (per 1 cı	ubic meter)	
	1 cubic meter to 20 cubic meters	46	yen
1,086 yen	21 cubic meters to 40 cubic meters	114	yen
	41 cubic meters to 60 cubic meters	136	yen
	61 cubic meters to 80 cubic meters	183	yen
	101 cubic meters to 200 cubic meters	233	yen
	201 cubic meters to 1,000 cubic meters	292	yen
	1,001 cubic meters or more	351	yen



- B. Using other than the Kashiwa city water supply (well water) When using other than the Kashiwa city water supply (well water), and dispose the used water into public sewerage, you will be charged for the sewerage system usage.
  - (A) In case of general household

When water meter is installed, based on the reading of the water meter, sewerage disposal volume is determined, and sewerage system usage charge is calculated.

When water meter is not installed, sewerage disposal volume is determined based on the numbers of people in the household and sewerage system usage charge is calculated.

Charges for Sewerage system for 2 months
(Before taxed)

Number of people	Determined	Charge
in the household	Sewerage	
	disposal volume	
1 person	20 cubic meters	2,006 yen
2 person	32 cubic meters	3,374 yen
3 person	44 cubic meters	4,830 yen
4 person or more	56 cubic meters	6,462 yen

In case of changes in numbers of people using the sewerage, or change of the user (change of the username),

"Registration for change of numbers users and change of the name of the user" is required to be submitted. Please contact Waterworks and Sewerage Bureau Billing center Kashiwa city (Well and Private water supply Dial, Tel: 04-7168-1820.)

## (B) Other than the general household

Please install the water meter, based on the reading of the water meter.

sewerage disposal volume is determined and sewerage system usage charge is calculated.

(5) Quick reference chart of water and sewerage charges (for 2 months)

Water supply pipe of 13-millemitre-diametre unit: yen

Amount	Water	Sewerage		Amount	Water	Sewerage		Amount	Water	Sewerage	
(m³)	(with Tax)	(with Tax)	Total	(m³)	(with Tax)	(with Tax)	Total	(m³)	(with Tax)	(with Tax)	Total
0	1,012	1, 194	2 , 206	21	2 , 422	2,332	4,774	42	4 , 873	5,013	9,886
1	1,078	1, 245	2 , 323	22	2 , 552	2 , 457	5,009	43	5 , 043	5 , 163	10, 206
2	1,144	1, 295	2 , 439	23	2,662	2,582	5 , 244	44	5 , 214	5,313	10, 527
3	1,210	1, 346	2,556	24	2 , 772	2 , 708	5 , 480	45	5 , 384	5 , 462	10, 846
4	1,276	1, 397	2 , 673	25	2 , 882	2 , 833	5 , 715	46	5 , 555	5,612	11, 167
5	1,342	1, 447	2 , 789	26	2,992	2,959	5 , 951	47	5 , 725	5 , 761	11, 486
6	1,408	1, 498	2,906	27	3 , 102	3 , 084	6 , 186	48	5 , 896	5,911	11, 807
7	1,474	1, 548	3 , 022	28	3 , 212	3 , 209	6 , 421	49	6,066	6,061	12, 127
8	1,540	1, 599	3 , 139	29	3 , 322	3 , 335	6 , 657	50	6 , 237	6 , 210	12, 447
9	1,606	1, 650	3 , 256	30	3 , 342	3 , 460	6 , 892	55	7,089	6,958	14, 047
10	1,672	1, 700	3 , 372	31	3 , 542	3,586	7 , 128	60	7,942	7 , 706	15, 648
11	1,738	1, 751	3 , 489	32	3 , 652	3 , 711	7,363	65	9,097	8 , 712	17, 809
12	1,804	1, 801	3 , 605	33	3 , 762	3 , 836	7 , 598	70	10, 252	9 , 719	19, 971
13	1,870	1, 852	3 , 722	34	3 , 872	3,962	7 , 834	75	11, 407	10, 725	22, 132
14	1,936	1, 903	3 , 839	35	3 , 982	4,087	8,069	80	12, 562	11, 732	24, 294
15	2,002	1, 953	3 , 955	36	4,092	4,213	8 , 305	85	13, 717	12, 738	26, 455
16	2,068	2, 004	4 , 072	37	4 , 202	4 , 338	8 , 540	90	14, 872	13, 745	28, 617
17	2,134	2, 054	4 , 188	38	4,312	4 , 463	8 , 775	95	16, 027	14, 751	30, 778
18	2,200	2, 105	4 , 305	39	4 , 422	4,589	9,011	100	17, 182	15, 758	32, 940
19	2,266	2, 156	4 , 422	40	4 , 532	4,714	9 , 246	110	20, 262	18, 321	38, 583
20	2,332	2, 206	4,538	41	4 , 702	4 , 864	9,566	120	23, 342	20, 884	44, 226

- Consumption tax of 10% is added.
- When the period of usage of water and sewerage system is less than 2 months, according to the article 32 of Kashiwa city water Supply Ordinance (calculation guideline of special cases) and article 17 of Kashiwa Sewerage Ordinance Enforcement regulations (guideline for charges when the start

of the usage is in the middle of the month), the charges can be different from the quick reference chart.

#### Water supply pipe of 20-millemitre-diametre

Unit: yen

		1								1	
Amount	Water	Sewerage	Total	Amount	Water	Sewerage	Total	Amount	Water	Sewerage	Total
(m³)	(with Tax)	(with Tax)	TOLAT	(m³)	(with Tax)	(with Tax)	TOLAT	(m³)	(with Tax)	(with Tax)	ТОСАТ
0	2 , 728	1,194	3 , 922	21	4 , 158	2 , 332	6 , 490	42	6 , 589	5,013	11, 602
1	2 , 794	1,245	4,039	22	4 , 268	2 , 457	6 , 725	43	6 , 759	5 , 163	11, 922
2	2 , 860	1,295	4 , 155	23	4 , 378	2 , 582	6,960	44	6 , 930	5,313	12, 243
3	2 , 926	1,346	4 , 272	24	4 , 488	2 , 708	7 , 196	45	7 , 100	5 , 462	12, 562
4	2,992	1,397	4 , 389	25	4,598	2 , 833	7 , 431	46	7 , 271	5,612	12, 883
5	3 , 058	1 , 447	4,505	26	4 , 708	2,959	7,667	47	7 , 441	5 , 761	13, 202
a 6	3 , 124	1 , 498	4 , 622	27	4,818	3 , 084	7 , 902	48	7,612	5,911	13, 523
7	3 , 190	1,548	4 , 738	28	4,928	3,209	8 , 137	49	7 , 782	6,061	13, 843
8	3 , 256	1,599	4 , 855	29	5 , 038	3 , 335	8 , 373	50	7 , 953	6,210	14, 163
9	3 , 322	1,650	4,972	30	5 , 148	3 , 460	8 , 608	55	8 , 805	6 , 958	15, 763
10	3 , 388	1 , 700	5 , 088	31	5 , 258	3 , 586	8 , 844	60	9 , 658	7 , 706	17, 364
11	3 , 454	1 , 751	5 , 205	32	5,368	3 , 711	9,079	65	10, 813	8 , 712	19, 525
12	3 , 520	1,801	5 , 321	33	5 , 478	3 , 836	9,314	70	11, 968	9,719	21, 687
13	3 , 586	1,852	5 , 438	34	5 , 588	3,962	9 , 550	75	13, 123	10, 725	23, 848
14	3 , 652	1,903	5 , 555	35	5,698	4,087	9 , 785	80	14, 278	11, 732	26, 010
15	3 , 718	1,953	5,671	36	5 , 808	4,213	10, 021	85	15, 433	12, 738	28, 171
16	3 , 784	2,004	5 , 788	37	5,918	4 , 338	10, 256	90	16, 588	13, 745	30, 333
17	3 , 850	2,054	5,904	38	6 , 028	4 , 463	10, 491	95	17, 743	14, 751	32, 494
18	3,916	2 , 105	6 , 021	39	6 , 138	4,589	10, 727	100	18, 898	15, 758	34, 656
19	3 , 982	2 , 156	6 , 138	40	6 , 248	4,714	10, 962	110	21, 978	18, 321	40, 299
20	4 , 048	2,206	6 , 254	41	6 , 418	4,864	11, 282	120	25, 058	20, 884	45, 942

- Consumption tax of 10% is added.
- When the period of usage of water and sewerage system is less than 2 months, according to the article 32 of Kashiwa city water Supply Ordinance (calculation guideline of special cases) and article 17 of Kashiwa Sewerage Ordinance Enforcement regulations (guideline for charges when the start of the usage is in the middle of the month), the charges can be different from the quick reference chart.

(6) How to pay the water charges

You can choose from "A, Direct Bank Account transfer" or "B, Payment with payment notification slip."

A. Bank Account transfer

The charges are transferred automatically from the assigned bank account on due date.

(a) How to set up the bank account transfer at the bank
You are required to bring Bank Account transfer request
form, bank note, Inkan (personal stamp) registered to the
bank, and any document showing City Water User
Registration number such as a report of reading the meter
to the bank listed below.

If you require Bank Account transfer request form in advance, please contact Waterworks and sewerage Bureau Billing center. You can request on the homepage of Kashiwa city.

(b) How to set up the bank account transfer on the Web service

You can scan the QR code on the front page of this leaflet.

(Banks with % mark in the list below are not accepting bank account transfer request on the web service. Please set up the bank account transfer at the bank.)

Banks offering Bank account transfer payment

(as of  $1^{st}$  of April, 2023)

Chiba Bank	Keiyo Bank	Chibakogyo	Mizuho Bank	
		Bank		
Mitsubishi UFJ Bank※	Mitsui	Resona Bank	Joyo Bank	
MILSUDISIII UFU DANKX	Sumitomo Bank			
Tsukuba Bank	Higashinihon	Tokyo Star	Mitsubishi UFJ Trust & Banking※	
TSUKUDA DAIIK	Bank	Bank	MILTORDISHI OLO ILASE & DAHKIHŠX	
Mizuho Trust & Banking※	Tokyo Bay Shinkin Bank	Mito Shinkin	Tokyo Higashi shinkin Bank※	
mizuio irust & Dalikiligx	TORYO DAY SITTIKITI DATIK	Bank ※	TONYO III BASIII SIIIIIN III DAINX	

Choshi shoko Credit Union	Chuo Labour Bank※	JA Ichikawa ※	JA Chiba Tokatsu※		
Nationwide Japan Post Bank & Post Office					

It takes one to two months to register the Bank account transfer payment. (Transfer Due date is 3rd of the next month of the reading of the meter)

When bank account transfer payment is not completed on the  $3^{\rm rd}$ , bank transfer payment is automatically done on  $18^{\rm th}$  of the same month. (In case banks are not operating on  $18^{\rm th}$ , first operating day after  $18^{\rm th}$ .)

When bank transfer payment is not completed on 18<sup>th</sup> again, reminder notice will be issued. When you receive one, please pay with the reminder notice payment slip.

#### B. Payment with payment notice slip

You can pay at the banks, convenience stores, or any cashier service in Kashiwa city hall and branch offices with the payment notice slip. Payment due date of payment is  $10^{\text{th}}$  of next month after the reading of the meter. (In case banks are not operating on 10th, first operating day after 10th).

List of cashiers (as of 1st of April 2023)

#### [Banks]

Same as the lists for bank account transfer payment (Excluding Mitsui Sumitomo Bank, Joyo Bank, and Mitsubishi UFJ Bank.)

#### 【Convenience stores】

For further details, you can find in the list of stores on the payment notice slip.

#### [Cashiers in Kashiwa city]

Waterworks and sewerage Bureau (Billing center)	Kashiwa Station City Hall		
waterworks and sewerage bureau (billing center)	service center		
City Hall (Chiba Bank, 2 <sup>nd</sup> floor of Main building)	Kashiwa city hall Shonan		
Kashiwa city hall branch	Branch		
offices	(1 <sup>st</sup> floor of Shonan Branch		
	office)		

You can pay on your smartphone payment system.

By scanning the barcode on the delivery notice payment slip for tap water and sewerage usage charge into your smartphone and other mobile device, you can pay on your smartphone payment system. (For further details, please visit the homepage of Kashiwa city)

※ If the water bill is not paid by the due date, you're your water supply may be shut off.

(7) Issuance of Certificate for the payment of water and sewerage system charge

Waterworks and Sewerage Bureau Billing center, Kashiwa city 8:30am to 5:15pm

Weekdays only (not on Saturdays, Sundays, National holidays, and Year-end & New Year period)

For requesting the issuance of certificate, you need to bring self ID (Driving license, "My Number" card, and etc.) and Inkan(personal stamp).

If somebody else is going to request the certificate on behalf of you, this person must bring the letter of delegation, self-ID, and Inkan (personal stamp) of this person.

(8) How to receive the refund

Waterworks and Sewerage Bureau Billing center, Kashiwa city 8:30am to 4:30pm 

Weekdays only (not on Saturdays, Sundays, National holidays, and Year-end & New Year period)

For requesting the refund, you need to bring overpayment

For requesting the refund, you need to bring overpayment refund notice, self ID (Driving license, "My Number" card, and etc.) and Inkan (personal stamp).

If the amount to be refunded exceeds 50,000 yen, it will be refunded into your bank account by bank account transfer.

In case of the refund requested by the corporation, please use the bank account transfer system.

If somebody else is going to request the refund on behalf of you, this person must bring the letter of delegation, self-ID, and Inkan (personal stamp) of this person.

#### 4 Others


(1) Quick check of the leakage

Due to the deterioration of the water pipe and frozen pipe, leakage progresses without knowing. Leakage can be checked on the water meter.

< How to check >

- A. Close all the faucet in the house and outside.
- B. Monitor the "Pilot mark" on water meter. (30 seconds)
- C. If the pilot mark is rotating, there is a leakage.

If it is not rotating, no leakage.



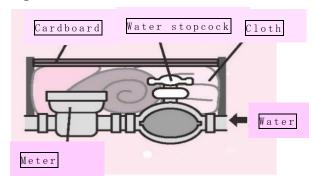
(2) Reduction of the water supply charges due to the leakage

As a principle, charge for the all the water supply must be

paid by the user, even when reading of the water meter includes the amount of leakage.

Depending on the situation, partial reduction of the charge may be available. Please contact the Waterworks and Sewerage Bureau Billing center for further details.

- (3) How to protect water supply pipe from freezing
  In severe coldness and when the temperature drops down
  around minus 4 degrees Celsius, water faucet, water supply
  pipes and water meter can freeze and burst. Please prepare in
  advance to protect them from freezing.
  - A. Where attention is required
    - (a) Water pipes are exposed outside
    - (b) Pipes, water heater, and water meter are set in the shade in the north side
    - (c) Exposed to the wind



- B. What you can do to protect from freezing.
  - (a) Protect the water pipe by wrapping with insulating material or blanket up to the root of the faucet. And cover it vinyl tape.
  - (b) Fill the meter box with blanket and cloth, and in addition place the cardboard to cover the meter box.
- C. When frozen and no water running
  - (a) Cover the frozen area with towel and <u>pour the lukewarm</u> water slowly to defrost
  - (b) Never use the boiling hot water! Hot water will make the pipe to burst.
- D. When the pipe burst
  - (a) Turn the water stopcock in the meter box or in the pipe shaft, and make sure to stop the water running.

- (b) As a first aid, tape tightly around the area where the water is bursting, and tie with wire or string to secure.
- (4) Consultation on waterworks and repair

Repair work on water supply devices, please contact "Appointed contractor for water supply devices by Kashiwa city" or "Repair centre of plumbing co-operative association, Kashiwa city" (Tel:04-7146-9909)

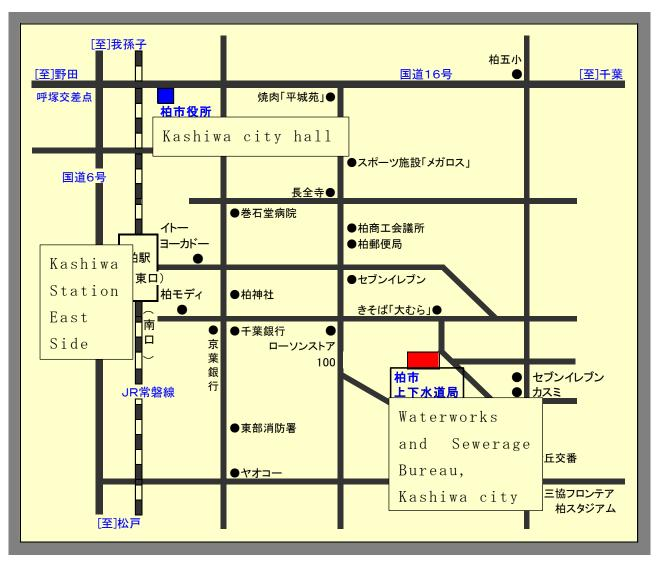
You can find "Appointed contractor for water supply devices by Kashiwa city" in the homepage of Kashiwa city.

## https://www.city.kashiwa.lg.jp/documents/1507/gyousha.pdf

In case of condominium and apartment building, please contact the owner of the building or the management company of the building.

Depending on the area for the repair (please see the picture in chapter 1. Water supply device), you may be responsible for the cost of the repair. Cost of the repair depends on the severity of the leakage and assessment and estimate by the contractor of your choice. Please compare the estimate cost for the repair from several contractors when possible and try to understand the details of the repair works beforehand.

5 Map to the Waterworks and Sewerage Bureau, Kashiwa city



[Waterworks and Sewerage Bureau Billing center]

Address: 1-chome 2-ban 32-go, Chiyoda, Kashiwa city Chiba prefecture, 2 7 7 - 0 0 2 5

Tel: 0.4 - 7.1.6.6 - 2.1.9.1

Office hours: 8:30am to 6:15pm

Weekdays and Saturday

(Not on Sundays, national holidays, and Year-end

and New year period)